TOSHIBA Photocoupler GaAs Ired & Photo-Transistor

TLP523, TLP523-2, TLP523-4

Programmable Controllers DC-Output Module Solid State Relay

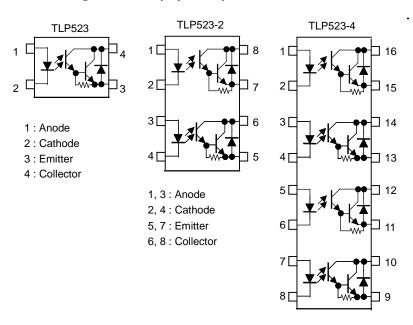
The TOSHIBA TLP523, -2 and -4 consist of a gallium arsenide infrared emitting diode coupled with a silicon, Darlington connected, phototransistor which has an integral base-emitter resistor to optimize switching speed and elevated temperature characteristics.

The TLP523-2 offers two isolated channels in an eight lead plastic DIP package, while the TLP523-4 provides four isolated channels per package.

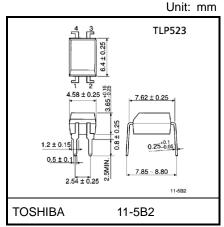
- Current transfer ratio: 500% (min) (IF = 1 mA)
- Isolation voltage: 2500 Vrms (min)
- Collector-emitter voltage: 55 V (min)
- Leakage current: 10µA (max) (Ta = 85°C)
- UL recognized: UL1577, file no. E67349
- c-UL approved :CSA Component Acceptance Service

No. 5A, File No.E67349

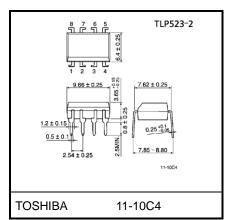
Pin Configurations (top view)



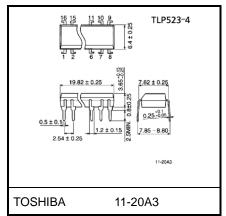
1, 3, 5, 7 : Anode 2, 4, 6, 8 : Cathode 9, 11, 13, 15 : Emitter 10, 12, 14, 16: Collector



Weight: 0.26 g (typ.)



Weight: 0.54 g (typ.)



Weight: 1.1 g (typ.)

Start of commercial production 1984-08



Absolute Maximum Ratings (Ta = 25°C)

Characteristic			Ra		
		Symbol	TLP523 TLP523-2 TLP523-4		Unit
LED	Forward current	lF	60	50	mA
	Forward current derating	ΔI _F /°C	-0.7 (Ta ≥ 39°C)	-0.5 (Ta ≥ 25°C)	mA/°C
	Pulse forward current (100 µs pulse, 100 pps)	lFP	1		Α
	Diode power dissipation	PD	70	60	mW
	Diode power dissipation derating	ΔP _D /°C	-0.8 (Ta ≥ 39°C)	-0.6 (Ta ≥ 25°C)	mW/°C
	Reverse voltage	VR	5		V
	Collector-emitter voltage	VCEO	5	V	
	Emitter-collector voltage	VECO	0.3		V
ctor	Collector current	Ic	150		mA
Detector	Collector power dissipation (1 circuit)	PC	150	150 100	
	Collector power dissipation derating (1 circuit) (Ta ≥ 25°C))	ΔP _C /°C	-1.5	-1.0	mW/°C
Оре	erating temperature range	Topr	-55 to	°C	
Sto	Storage temperature range		-55 to	°C	
Lead soldering temperature (10 s)		T _{sol}	260		°C
Total power dissipation (1 circuit)		PT	250	150	mW
	al power dissipation derating ≥ 25°C) (1 circuit)	ΔP _T /°C	-2.5 -1.5		mW/°C
Isolation voltage (AC, 60 s, R.H.≤ 60%) (Note 1)		BVs	25	Vrms	

Note: Using continuously under heavy loads (e.g. the application of high temperature/current/voltage and the significant change in temperature, etc.) may cause this product to decrease in the reliability significantly even if the operating conditions (i.e. operating temperature/current/voltage, etc.) are within the absolute maximum ratings.

Please design the appropriate reliability upon reviewing the Toshiba Semiconductor Reliability Handbook ("Handling Precautions"/"Derating Concept and Methods") and individual reliability data (i.e. reliability test report and estimated failure rate, etc).

Note 1: Device considered a two terminal device: LED side pins shorted together and detector side pins shorted together.

Recommended Operating Conditions

Characteristic	Symbol	Min	Тур.	Max	Unit
Supply voltage	Vcc	_	5	24	V
Forward current	lF	_	16	20	mA
Collector current	lc	-	-	40	mA
Operating temperature range	Topr	-25	1	85	ů

Note: Recommended operating conditions are given as a design guideline to obtain expected performance of the device. Additionally, each item is an independent guideline respectively. In developing designs using this product, please confirm specified characteristics shown in this document.



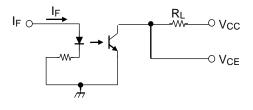
Electrical Characteristics (Ta = 25°C)

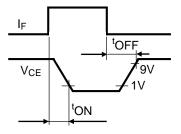
Characteristic		Symbol	Test Condition	Min	Тур.	Max	Unit
LED	Forward voltage	VF	IF = 10 mA	1.0	1.15	1.3	V
	Reverse current	I _R	V _R = 5 V	_	_	10	μΑ
	Capacitance	CT	V = 0 V, f = 1 MHz	_	30	_	pF
Detector	Collector-emitter breakdown voltage	V _(BR) CEO	I _C = 1 mA	55	_	_	V
	Collector dark current	ICEO	IF = 0 mA, V _{CE} = 24 V	_	10	200	nA
			I _F = 0 mA, V _{CE} = 24 V, Ta = 85°C	_	0.5	10	μΑ
	Capacitance collector to emitter	CCE	V = 0 V, f = 1 MHz	_	10	_	pF
	Current transfer ratio	I _C /I _F	I _F = 1 mA, V _{CE} = 1 V	500	2000	_	%
Coupled	Collector-emitter saturation voltage	V _{CE(sat)}	I _C = 50 mA, I _F = 10 mA	_	_	1	V
	Capacitance input to output	Cs	V _S = 0 V, f = 1 MHz	_	0.8	_	pF
	Isolation resistance	Rs	V _S = 500 V, R.H.≤ 60%	5×10 ¹⁰	10 ¹⁴	_	Ω

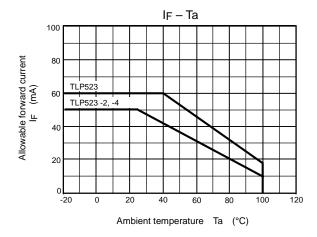
Switching Characteristics (Ta = 25°C)

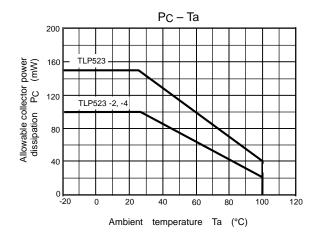
Characteristic	Symbol	Test Condition	Min	Тур.	Max	Unit
Turn-on time	ton	$V_{CC} = 10 \text{ V}, R_L = 180 \Omega$ (Fig. 1)	_	3	_	μs
Turn-off time	toff	IF = 16 mA	_	80	_	μs

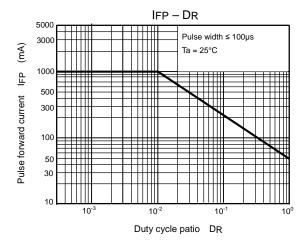
Fig. 1: Switching Time Test Circuit

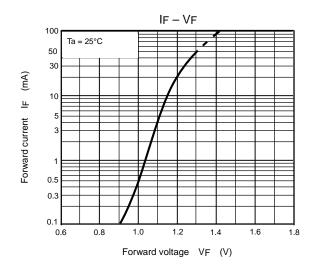


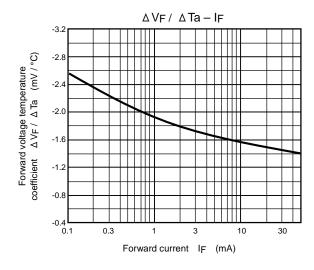


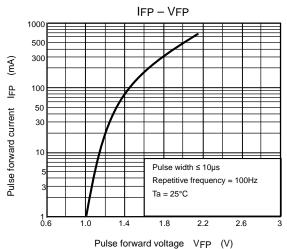


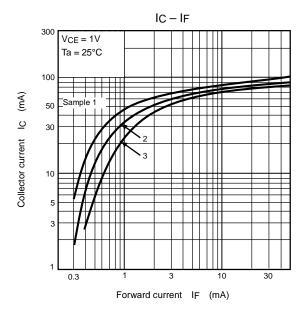


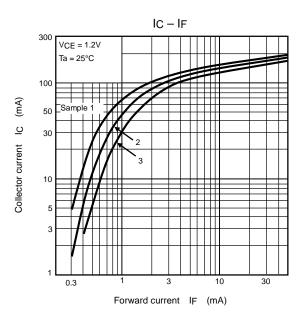


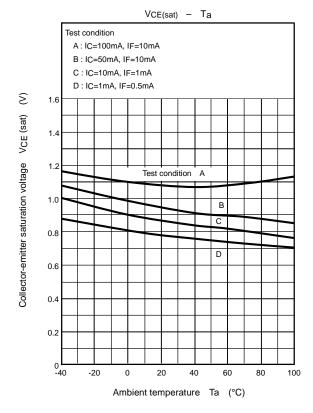


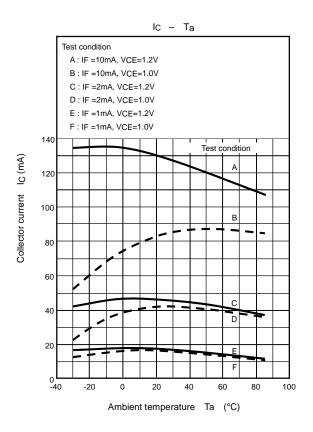


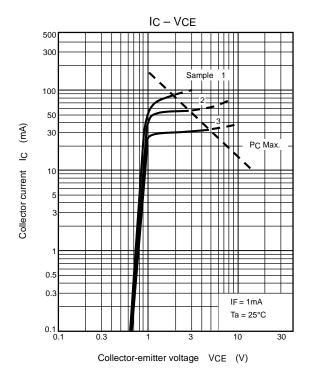


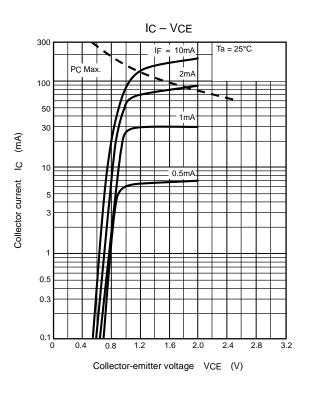


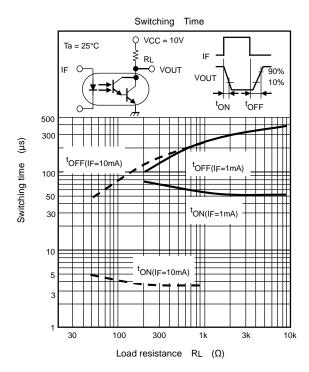


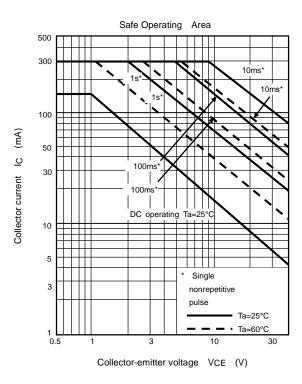












RESTRICTIONS ON PRODUCT USE

- Toshiba Corporation, and its subsidiaries and affiliates (collectively "TOSHIBA"), reserve the right to make changes to the information in this document, and related hardware, software and systems (collectively "Product") without notice.
- This document and any information herein may not be reproduced without prior written permission from TOSHIBA. Even with TOSHIBA's written permission, reproduction is permissible only if reproduction is without alteration/omission.
- Though TOSHIBA works continually to improve Product's quality and reliability, Product can malfunction or fail. Customers are responsible for complying with safety standards and for providing adequate designs and safeguards for their hardware, software and systems which minimize risk and avoid situations in which a malfunction or failure of Product could cause loss of human life, bodily injury or damage to property, including data loss or corruption. Before customers use the Product, create designs including the Product, or incorporate the Product into their own applications, customers must also refer to and comply with (a) the latest versions of all relevant TOSHIBA information, including without limitation, this document, the specifications, the data sheets and application notes for Product and the precautions and conditions set forth in the "TOSHIBA Semiconductor Reliability Handbook" and (b) the instructions for the application with which the Product will be used with or for. Customers are solely responsible for all aspects of their own product design or applications, including but not limited to (a) determining the appropriateness of the use of this Product in such design or applications; (b) evaluating and determining the applicability of any information contained in this document, or in charts, diagrams, programs, algorithms, sample application circuits, or any other referenced documents; and (c) validating all operating parameters for such designs and applications. TOSHIBA ASSUMES NO LIABILITY FOR CUSTOMERS' PRODUCT DESIGN OR APPLICATIONS.
- PRODUCT IS NEITHER INTENDED NOR WARRANTED FOR USE IN EQUIPMENTS OR SYSTEMS THAT REQUIRE
 EXTRAORDINARILY HIGH LEVELS OF QUALITY AND/OR RELIABILITY, AND/OR A MALFUNCTION OR FAILURE OF WHICH
 MAY CAUSE LOSS OF HUMAN LIFE, BODILY INJURY, SERIOUS PROPERTY DAMAGE AND/OR SERIOUS PUBLIC IMPACT
 ("UNINTENDED USE"). Except for specific applications as expressly stated in this document, Unintended Use includes, without
 limitation, equipment used in nuclear facilities, equipment used in the aerospace industry, medical equipment, equipment used for
 automobiles, trains, ships and other transportation, traffic signaling equipment, equipment used to control combustions or explosions,
 safety devices, elevators and escalators, devices related to electric power, and equipment used in finance-related fields. IF YOU USE
 PRODUCT FOR UNINTENDED USE, TOSHIBA ASSUMES NO LIABILITY FOR PRODUCT. For details, please contact your
 TOSHIBA sales representative.
- · Do not disassemble, analyze, reverse-engineer, alter, modify, translate or copy Product, whether in whole or in part.
- Product shall not be used for or incorporated into any products or systems whose manufacture, use, or sale is prohibited under any
 applicable laws or regulations.
- The information contained herein is presented only as guidance for Product use. No responsibility is assumed by TOSHIBA for any infringement of patents or any other intellectual property rights of third parties that may result from the use of Product. No license to any intellectual property right is granted by this document, whether express or implied, by estoppel or otherwise.
- ABSENT A WRITTEN SIGNED AGREEMENT, EXCEPT AS PROVIDED IN THE RELEVANT TERMS AND CONDITIONS OF SALE
 FOR PRODUCT, AND TO THE MAXIMUM EXTENT ALLOWABLE BY LAW, TOSHIBA (1) ASSUMES NO LIABILITY
 WHATSOEVER, INCLUDING WITHOUT LIMITATION, INDIRECT, CONSEQUENTIAL, SPECIAL, OR INCIDENTAL DAMAGES OR
 LOSS, INCLUDING WITHOUT LIMITATION, LOSS OF PROFITS, LOSS OF OPPORTUNITIES, BUSINESS INTERRUPTION AND
 LOSS OF DATA, AND (2) DISCLAIMS ANY AND ALL EXPRESS OR IMPLIED WARRANTIES AND CONDITIONS RELATED TO
 SALE, USE OF PRODUCT, OR INFORMATION, INCLUDING WARRANTIES OR CONDITIONS OF MERCHANTABILITY, FITNESS
 FOR A PARTICULAR PURPOSE, ACCURACY OF INFORMATION, OR NONINFRINGEMENT.
- GaAs (Gallium Arsenide) is used in Product. GaAs is harmful to humans if consumed or absorbed, whether in the form of dust or vapor.
 Handle with care and do not break, cut, crush, grind, dissolve chemically or otherwise expose GaAs in Product.
- Do not use or otherwise make available Product or related software or technology for any military purposes, including without limitation, for the design, development, use, stockpiling or manufacturing of nuclear, chemical, or biological weapons or missile technology products (mass destruction weapons). Product and related software and technology may be controlled under the applicable export laws and regulations including, without limitation, the Japanese Foreign Exchange and Foreign Trade Law and the U.S. Export Administration Regulations. Export and re-export of Product or related software or technology are strictly prohibited except in compliance with all applicable export laws and regulations.
- Please contact your TOSHIBA sales representative for details as to environmental matters such as the RoHS compatibility of Product.
 Please use Product in compliance with all applicable laws and regulations that regulate the inclusion or use of controlled substances, including without limitation, the EU RoHS Directive. TOSHIBA ASSUMES NO LIABILITY FOR DAMAGES OR LOSSES
 OCCURRING AS A RESULT OF NONCOMPLIANCE WITH APPLICABLE LAWS AND REGULATIONS.

7